

ALL IN ONE UNIT 1200X800X950 THE SMART PALLET CONTAINER



ALL IN ONE UNIT 1200X800X950



Safe guidance

Embedded guide rails simplyfy handling - the lid is neatly guided when opening and closing

Firm connection guidance

Lid and sleeve form a firmly connected unit - no more inclividual parts, no more loss of container parts





Secure empty unit

- Protection of the folded sleeve
- No damage to the containers by slipping
- Safe and stable stacking



Closed pallet deck empty unit

- No base insert required
- No soiling
- Automatick locking
- Engage pronciple for firm fixtion

ALL IN ONE UNIT 1200X800X950



TECHNICAL DATA

External dimensions: 1200x800x50 mm
 Internal dimensions: 1156x756x747 mm

Volume: 653 LTare weight. 48 kg

Empties height: 245 mm in a stackFodling system: Sandwich folding

• High rack (without base): Yes

LOADS:

Payload max: 500 kg
Stacking load (max): 1 250 kg
Stacking factor: 1+2

LOGISTICAL AND TRANSPORT:

Return rate: 1:4Volume reduction: 75 %






CAPACITY UTILISATION - MEGA TRAILER Full: 99



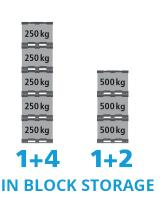
Empty: 396 75 % REDUCED



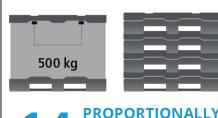




SANDWICH	PALLET	SLEEVE	LID
Material	PE	PP	PE
Grammage	-	3000 g/m ²	-
Equipment further options available	Closed surface 9 feet, 3 skids steel reinforcement 4 way entry pallet drainage holes	M-folding 1 flap door 600x350 mm 2 labelm holders A5	2 handles 1 handle, blue suspension lugs











IPG RETURN PACKAGING CONCEPT AN ECONOMY INSPIRED BY THE CYCLUS OF NATURE







WWW.IP-GROUP.NO



